GCGS Main Match - Saturday, September 2, 2023

Stage 1


Pistols – 10 rds. holstered Rifle – 10 rds. at the Low Ready Shotgun – 4+ on horse

Shooting order: rifle, pistols, shotgun or rifle, shotgun, pistols

Shooter starts behind table, rifle in hand at the low ready (level with ground at the hip). The line is, "See you in September!" ATB, with rifle engage targets with 2 rds. on the center target, then 3 rds. on an outside target, 4 rds. back on the center target, then one rd. on the remaining outside target. Restage rifle. Move to either the horse or the left side of the cactus.

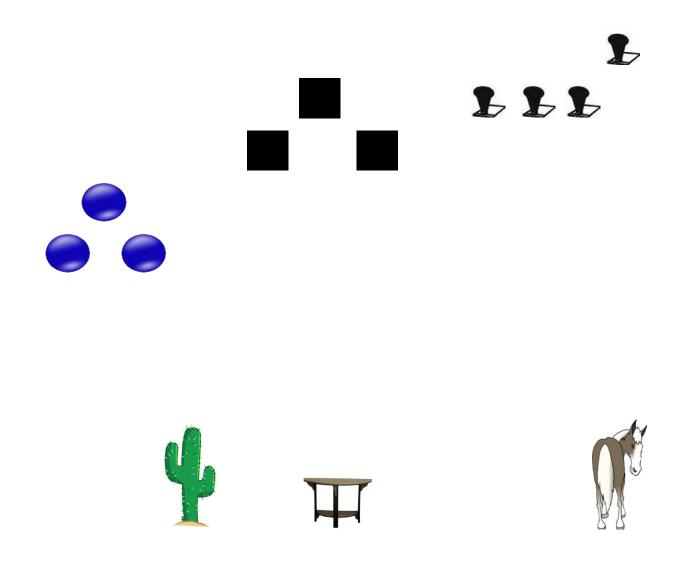
Pistols – from the left side of the cactus, engage targets per rifle instructions. Holster. If second, move to horse.

Shotgun - from beside the horse, knock 'em down. If second, restage then move to the left side of cactus.



Pistols – 10 rds. holstered Rifle – 10 rds. on table Shotgun 4+ on horse Shooting order: shotgun, rifle, pistols

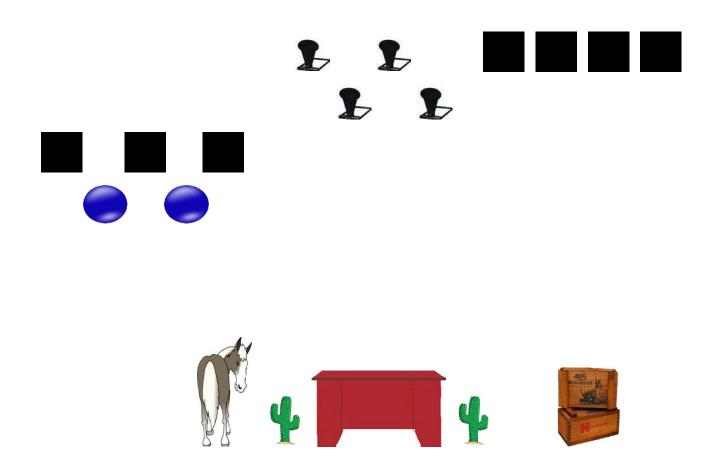
Shooter starts beside horse, hands on ammo. The line is, "**September and it is STILL hot!**" ATB, engage poppers outside, outside, inside, inside. PMF. Restage. Move to table. With rifle, engage targets double-tapping the outside targets for 6 rds. then place the remaining 4 rds. on the center target. Restage. Move to left of cactus. With 1st pistol engage targets with 3 rds. on the top center target then 2 rds. on a bottom target. Holster. With 2nd pistol repeat 1st pistol instructions using the opposite bottom target. Holster.



Pistols – 10 ds. Holstered Rifle – 10 rds. on ammo boxes Shotgun – 4+ on table

Shooting order: pistols, rifle, shotgun

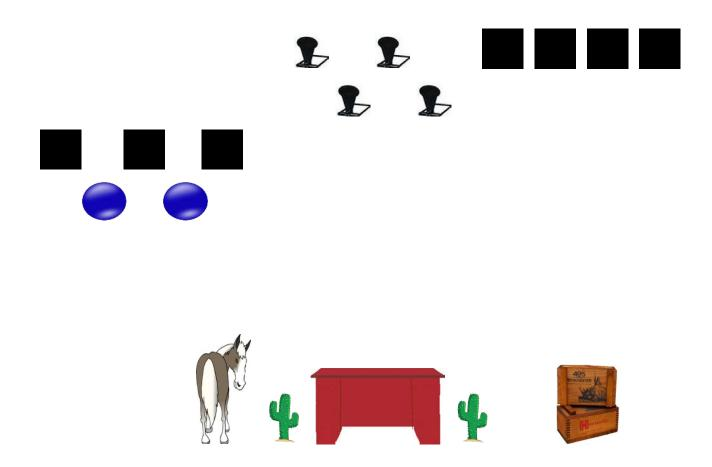
Shooter starts beside horse, pistol(s) barrel resting on horse's back. The line is, "September is supposed to be cool." ATB, with pistols engage targets with a double-tap sweep starting on either end (square, circle, square, circle, square). Holster. Move to ammo boxes. With rifle engage targets with a Hoot Sweep. 2,1,1,1, back to target one then 1,1,1,2. Restage rifle safely. Move to table and with shotgun, knock 'em down.



Pistols – 10 rds. holstered Rifle – 10 rds. at the Ready Shotgun – 4+ on table

Shooting order: rifle, pistols, shotgun

Shooter starts behind ammo boxes, rifle at the ready. The line is, "Fall is just around the corner." ATB, starting on either inner target, engage targets 3,2,1, then starting on the target not engaged single tap sweep all four targets. Restage. Move to horse. With 1st pistol engage targets with 2rds. on a lower target then single tap sweep the upper targets. Holster. With 2nd pistol repeat using the opposite bottom target. Holster. Move to table. With shotgun knock 'em down.



Pistols – 10 rds. holstered Rifle – 10 rds. on ammo boxes Shotgun – 4+ rds. on table

Shooting order: pistols, rifle, shotgun

Shooter starts directly in front of cactus, hands at Texas surrender. The line is, "Come on Fall!" ATB, step to one side of the cactus or the other. With first pistol engage 2 vertical targets 1,2,2. Holster. Move to opposite side of the cactus. With 2nd pistol repeat 1st pistol instructions on the remaining 2. Holster. Move to ammo boxes. With rifle, from behind ammo boxes engage targets with a Bristol Kid sweep. 1 on 1, 2 on 2, 3 on 3, then 2 back on 1, then 2 on 3. Move to table. With shotgun from behind table, knock 'em down.



Stages 1 & 2

Steel – 1 blue upright Props – 1 large cactus

3 white uprights 1 half-moon table

2 red uprights 1 horse

3 large circles

3 large squares

4 poppers

7 bases

Stages 3 & 4

Steel – 4 blue uprights Props – 2 small cacti

3 white uprights 1 red table

2 red uprights 1 horse

7 large squares 1 small ammo box

2 large circles 1 large ammo box

4 poppers

11 bases

Stage 5

Steel – 2 double black uprights Props – 1 green table

3 white uprights 1 large cactus

4 large circles 2 small cacti

3 stars 1 large ammo box

8 bases 1 small ammo box

4 poppers